

#### **GOVERNMENT OF KARNATAKA**

#### **DEPARTMENT OF HEALTH & FAMILY WELFARE**

## COVID-19

#### **MEDIA BULLETIN**

DATE: 12-08-2023

The first case of Corona Virus infection, which has caused a pandemic resulting in catastrophic health implications and human miseries throughout the globe, was detected in state on 08.03.2020. It was a case of international traveler returning to Bengaluru Urban.

A robust surveillance system with elaborate contingency plan is in place for limiting the spread of the disease.

In the fight against COVID-19 pandemic an effective intervention in the form of COVID vaccination has been implemented in Karnataka since January 16<sup>th</sup> 2021 as per Government of India operational guidelines.

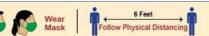
The state is addressing the ongoing challenge of COVID 19 through the 5 pillars of Management i.e., "Test- Track- Treat- Vaccinate and Adherence to COVID Appropriate Behaviour".

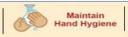
1	Today's Discharges	1				
2	Total Discharges	4048354				
3	Today's Tests Conducted	2252				
4	Total Tests Conducted	71163505				
5	Today's Positives	0				
6	Total Active Cases	10				
7	Deaths Reported Today	0				
8	Total Covid Deaths 40					
9	Total Positive Cases 4088723					
10	Positivity Rate for the day	0.00%				
11	Weekly Total Positivity Rate <sup>#</sup> 0.10%					
12	Case Fatality Rate (CFR) for the day 0.00					
13	Weekly Case Fatality Rate <sup>#</sup> 0.00					

# From 06-08-2023 to 12-08-2023

	Screening at International Airports							
SI. No	Intl Airport Last 24 hrs Cumulative							
1	Total Passengers screened at Air ports	4582	3358422					
2	Total Passengers tested at Airports	0	95113					
3	Total Positives	0	767					

Date: 12-08-2023







	Day 938(till 3:30 PM)	Cumulative (16.01.2021 to 12.08.2023)
Achievement of HCW 1st dose	O	766654
Achievement of HCW 2nd dose	0	767123
Achievement of HCW Precaution Dose	0	545340
Achievement of FLW 1st dose	0	946409
Achievement of FLW 2nd dose	0	949625
Achievement of FLW Precaution Dose	0	610765
Achievement of 12-14 years 1st dose	1	2325370
Achievement of 12-14 years 2nd dose	0	2151103
Achievement of 15-17 years 1st dose	0	2816443
Achievement of 15-17 years 2nd dose	0	2719866
Achievement of 18-44 years 1st dose	1	29396975
Achievement of 18-44 years 2nd dose	0	29576503
Achievement of 44-59yrs 1st dose	0	11601270
Achievement of 44-59yrs 2nd dose	0	11776652
Achievement of above 60 years 1st dose	0	7321574
Achievement of above 60 years 2nd dose	0	7450867
Achievement of 18+ years Precaution Dose	1	6717543
Achievement of 60+ years Precaution Dose	0	3711378
Achievement of > 45 years 1st dose	0	18922844
Achievement of > 45 years 2nd dose	0	19227519
Total 1st dose administered	2	55174695
Total 2nd dose administered	0	55391739
Total Precaution Doses administered	1	11585026
Total Achievement	3	122151460
Severe AEFIs	0	2
Serious AEFIs	0	23

# LABOR[ATORY DATA


Test done details -11-08-2023							
Date	Rapid Antigen Detection Test	Total Test					
Today	954	1298	2252				
Cumulative Total (For 2023 till today)	602987	829970	1432957				
Cumulative Total (For 2022)	3165442	9977684	13143126				
Cumulative Total (For year 2021)	6954678	35436679	42391357				
Cumulative Total (for year 2020)	3726803	10469262	14196065				
Cumulative Total (Tilldate)	14449910	56713595	71163505				

	Genome Sequencing COVID -19 Variants identified till date.										
SI.	VoC/VoI	March 2021- Dec- 2021		Jan-2022- Dec-2022		Jan-Apr-2023		May & june-2023		Grand Total	
No.		VOC reported	% contribution	VOC reported	% contribution	VOC reported	% contribution	VOC reported	% contribution	VOC reported	% contribution
1	Alpha	156	3.50%		-	-				156	0.76%
2	Beta	8	0.20%	-	-	-		-		8	0.03%
3	Delta & its Sublineages	4027	90.70%	599	4.02%					4626	22.78%
4	Others (ETA/kappa/ pango)	184	4.10%	961	6.45%	147	20.60%	23	8.42%	1315	6.47%
5	Omicron of Which	66	1.50%	13319	89.50%	564	79.32%	250	91.57%	14199	69.93%
5a	BA 1.1.529	62	93.90.%	1809	13.58%	2	0.35%			1873	13.19%
5b	BA1	4	6.10%	132	0.99%	0	0.00%			136	0.95%
5c	BA2	-		9904	74.53%	16	2.83%			9928	69.92%
5d	BA3	-	•	19	0.14%	2	0.35%	8	3.20%	21	0.14%
5e	BA4	-	-	102	0.76%	0	0.00%			102	0.71%
5F	BA5	-	-	1132	8.49%		0.00%			1132	7.97%
	(i) XBB			221	1.65%	544	96.45%	242	96.80%	1007	7.09%
	Total	4441		14879		711		273		20304	

<sup>\*</sup>Data received from SSU.









## **Programmatic Updates**

## Mental Health Counselling Data (held on 11.08.2023)

No of patients counselled	Cumulative No of patients counselled
0	2808460

1	Karnataka has operationalised State Control Room & District Control Room for real time monitoring, address
	COWIN portal issues, AEFI queries and media scanning.
02	"Corona Watch" Mobile AP-P- can be downloaded from <a href="https://covid19.karnataka.gov.inln">https://covid19.karnataka.gov.inln</a> this app you can see
	the spots visited by Positive Patients up to 14 days Prior to testing Positive. Also, it shows the nearest First
	Respondent Hospitals and Helpline numbers.
03	During the COVID-19 lockdown period, for assisting public on fever, cold, cough & respiratory
	Problems a unique helpline Number 14410 called "Apthamitra" has been started by Government of
	Karnataka. 210 lines have been reserved for receiving calls of COVID-19.
04	To know the Result of the Covid test using SRF ID, please followthe link-
	https://www.covidwar.karnataka.gov.in/service1

Appeal to Public: Any individual who has been in personal contact with COVID-19 infected person must remain in Home Isolation irrespective of having any symptoms or not. Also, should self-notify if symptomatic to nearest Government Hospital or free call "Aptamitra" Helpline 14410. Follow COVID appropriate behavior such as maintain personal hygiene, wear mask covering both nose and mouth, use tissue paper/handkerchief while coughing or sneezing, frequently wash hands with soap and water or use hand sanitizer, maintain social distance and avoid attending mass social gatherings etc.,

Help us to Help you ←-----Stay Home, Be Safe
Let us fight COVID-19 together

All the Guidelines and Advisories are available at State Health and Family Welfare Department Website:

https://karunadu.karnataka.gov.in/hfw/kannada/Pages/covid-19.aspx

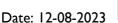
Govt. of Karnataka Official COVID-19 Information Website:

http://covid19.karnataka.gov.in

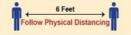
Date: 12-08-2023

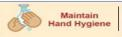
#### **COVID-19 Vaccination Program Information:**

#### District wise COVID-19 vaccination coverage Cumulative till 12.08.2023, 3:30 PM (Source: District wise coverage in CoWIN Portal) Achievement Front Line Worker District Achievement Health Care Worker Achievement of 45+ years **Total Achievement** of 18+ years of 60+ years Total Doses Precaution Dose SLNo 1st Dose 2nd Dose BBMP Belagavi Mysore Bellary Tumkur Kalaburgi Vijayapura Dakshina Kannada Dharwad Hassan Bagalkot Mandya Raichur Bangalore Urban Chitradurga Shimoga Bidar Davanagere Kolar Haveri Koppal Uttar Kannada Udupi Chikkahallanu Yaddir Bangalore Rural Ramanagara Chikamagalur Gadad Chamarajanaga Kodagu Total 2325370 2151103














	Districtwise Abstract of COVID-19								
SI. No	District Name	Today's Positives	Total Positives	Today's Discharges	Total Discharges	Total Active Cases	Today's Reported Covid Deaths	Total Covid Deaths	Death due to Non- Covid reasons
1	Bagalakote	0	41322	0	40953	0	0	369	0
2	Ballari	0	117807	0	116011	1	0	1793	2
3	Belagavi	0	101948	0	100939	1	0	1006	2
4	Bengaluru Rural	0	80828	0	79913	1	0	914	0
5	Bengaluru urban	0	1886941	1	1869935	5	0	17000	1
6	Bidar	0	30117	0	29693	0	0	420	4
7	Chamarajanagara	0	44473	0	43934	0	0	528	11
8	Chikkaballapura	0	56264	0	55801	0	0	462	1
9	Chikkamagaluru	0	58293	0	57886	0	0	407	0
10	Chitradurga	0	46719	0	46477	0	0	242	0
11	Dakshina Kannada	0	137328	0	135462	0	0	1856	10
12	Davanagere	0	58510	0	57881	0	0	629	0
13	Dharwada	0	86537	0	85116	0	0	1414	7
14	Gadag	0	30727	0	30388	0	0	339	0
15	Hassana	0	146021	0	144710	0	0	1309	2
16	Haveri	0	27305	0	26629	0	0	676	0
17	Kalaburagi	0	78029	0	77133	0	0	896	0
18	Kodagu	0	50946	0	50591	0	0	354	1
19	Kolara	0	64392	0	63725	0	0	667	0
20	Koppala	0	41621	0	41076	0	0	545	0
21	Mandya	0	102536	0	101824	0	0	712	0
22	Mysuru	0	234544	0	231966	2	0	2576	0
23	Raichuru	0	46500	0	46130	0	0	370	0
24	Ramanagara	0	31352	0	31003	0	0	349	0
25	Shivamogga	0	86324	0	85173	0	0	1150	1
26	Tumakuru	0	160993	0	159768	0	0	1225	0
27	Udupi	0	96512	0	95962	0	0	550	0
28	Uttara Kannada	0	72332	0	71512	0	0	820	0
26	Vijayanagar	0	151	0	151	0	0	0	0
30	Vijayapura	0	41285	0	40762	0	0	523	0
31	Yadagiri	0	30028	0	29817	0	0	211	0
32	Others*	0	36	0	33	0	0	3	0
	Total	0	4088721	1	4048354	10	0	40315	42











## Annexure - I

	Today's Discharges					
Sl.No	District Name	Total	Patient Number*			
1	Bagalakote	0	0			
2	Ballari	0	0			
3	Belagavi	0	0			
4	Bengaluru Rural	0	0			
5	Bengaluru Urban	1	4145503			
6	Bidar	0	0			
7	Chamarajanagara	0	0			
8	Chikkaballapura	0	0			
9	Chikkamagaluru	0	0			
10	Chitradurga	0	0			
11	DakshinaKannada	0	0			
12	Davanagere	0	0			
13	Dharwada	0	0			
14	Gadag	0	0			
15	Hassana	0	0			
16	Haveri	0	0			
17	Kalaburagi	0	0			
18	Kodagu	0	0			
19	Kolara	0	0			
20	Koppala	0	0			
21	Mandya	0	0			
22	Mysuru	0	0			
23	Raichuru	0	0			
24	Ramanagara	0	0			
25	Shivamogga	0	0			
26	Tumakuru	0	0			
27	Udupi	0	0			
28	Uttara Kannada	0	0			
29	Vijayanagar	0	0			
30	Vijayapura	0	0			
31	Yadagiri	0	0			
* 5	Total	1				

<sup>\*</sup> Patient numbers are State P Code

## Annexure – 2

Date: 12-08-2023

No COVID-19 Death reported today.



